









Strategic Plan









Create & Activate Spaces

- Fountain St Soccer, Preston Auditorium, Recreation Complex
- Arts & Culture Master Plan, Public Art Policy Community Group Registry Program
- Soper Park Amenity Replacement
- Cambridge Sports Park

Equity & Inclusion

- Reconciliation Action Plan
- Diversity Action Plan
- Indigenous Relations Advisor

Age-Friendly & Accessible

- WHO Age Friendly Designation
- Older Adult Strategy
- Smart Cities Youth Wellbeing





Community Building

- North Cambridge Business Park
- Development Application Review Process
- Growth Management Study, Intensification Study
- Heritage Studies (Galt Core, East Galt, Hespeler)
- Operations Facilities Strategic Plan

Built & Natural Heritage

- Parks Master Plan
- Heritage Condition Assessment







Core Areas

- Financial Incentive Program
- Core Area Transformation fund
- Patio Pilot Evaluation
- Review BIA Policies

Small Business

Economic Development Strategy

Transportation Options

- Cycling Master Plan
- Transportation Master Plan
- Preston/Blair Pedestrian Bridge







Climate Change

- LED Light Replacement
- Carbon Reduction Feasibility Study
- Green House Gas Reduction Monitoring
- Green Fleet Strategy

Emergency Prevention & Recovery

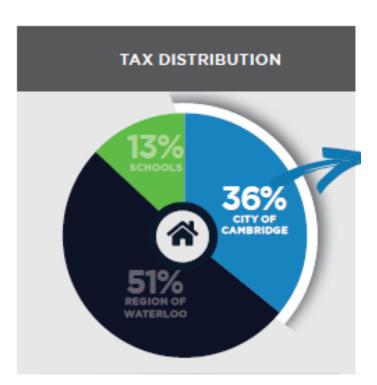
- Emergency Response Planning
- Continuity of Operations Program Development
- Master Fire Plan Review
- Risk Management of cyber security threats



Additional Budget Changes

Summary of Budget Changes	\$ Amount	Tax Levy Impact
Draft 2022 Budget Increase - as published	\$2,853,000	2.96%
Living Wage & Minimum Wage	\$92,000	0 .10 %
Climate Action Waterloo Region	\$30,000	0.03%
Assessment Growth - increase to 0.96%	(\$56,400)	-0.06%
Draft 2022 Budget Increase - revised	\$2,918,600	3.02%
Draft 2022 Tax Levy	\$99,461,600	



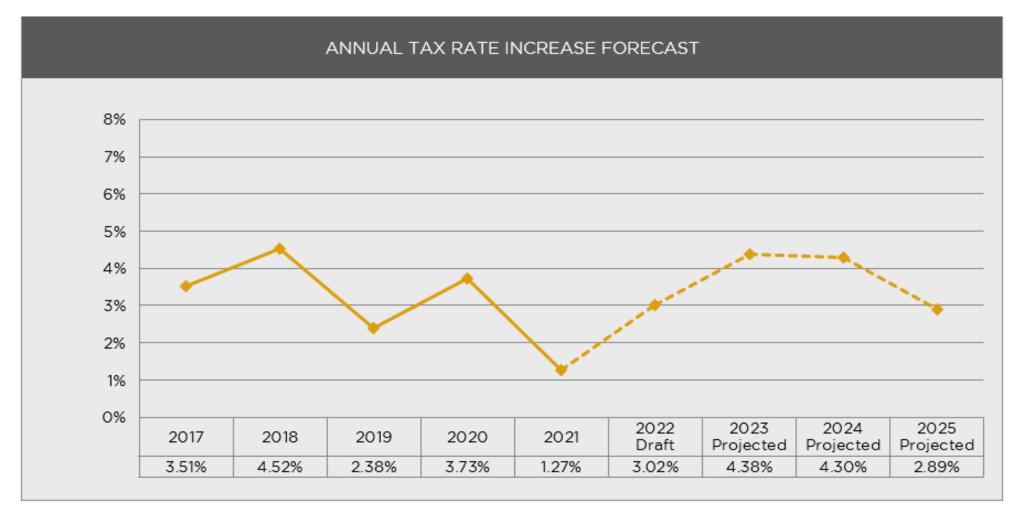


Budget Component	Average Household Impact	Tax Levy Impact
Operating Budget Increase	\$28	1.99%
Waived Development Charges	\$ 15	1.0 4 %
Total Operating Budget Impact	\$43	3.02%

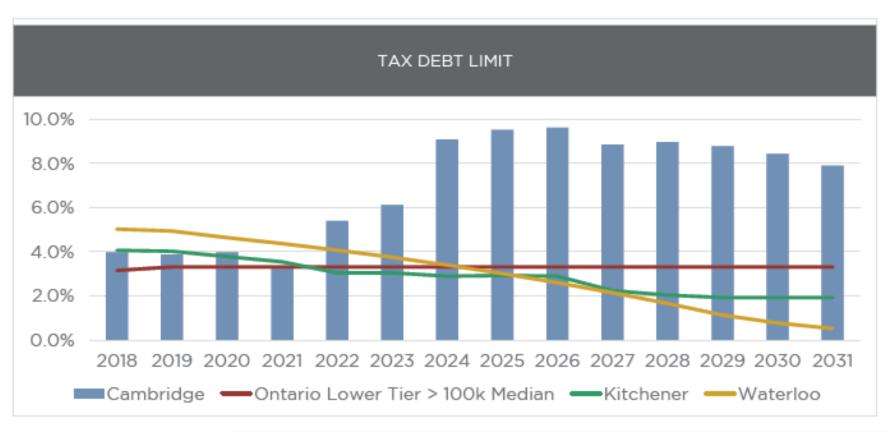


Summary of Budget Changes	\$ Amount	Tax Levy Impact
Waived Development Charges	\$ 1,0 0 0 ,0 0 0	1.0 4 %
Base Budget	\$1,599,400	1.66%
One-Time	\$510,000	0.53%
Growth	\$70,500	0.07%
Impacts from Capital Projects Previously Approved by Council	\$592,500	0 .6 1%
Impacts from 2022 Capital Projects	\$63,200	0.07%
Assessment Growth	(\$917,000)	-0.96%
Draft 2022 Budget Increase - revised	\$2,918,600	3.02%
Draft 2022 Tax Levy	\$99,461,600	





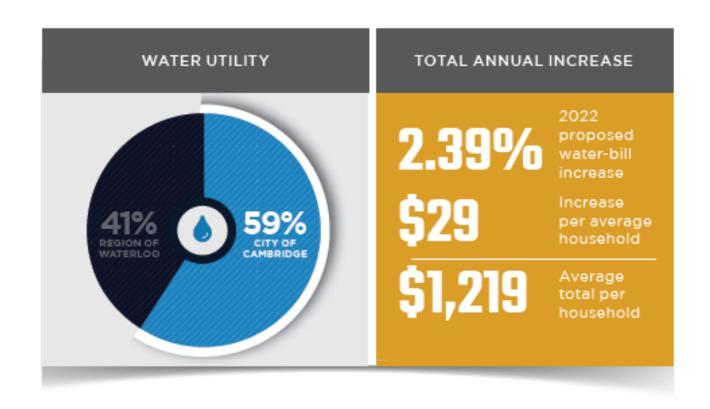




^{*}Kitchener and Waterloo projections are based on summary information from their respective 2021 budgets and are subject to change.

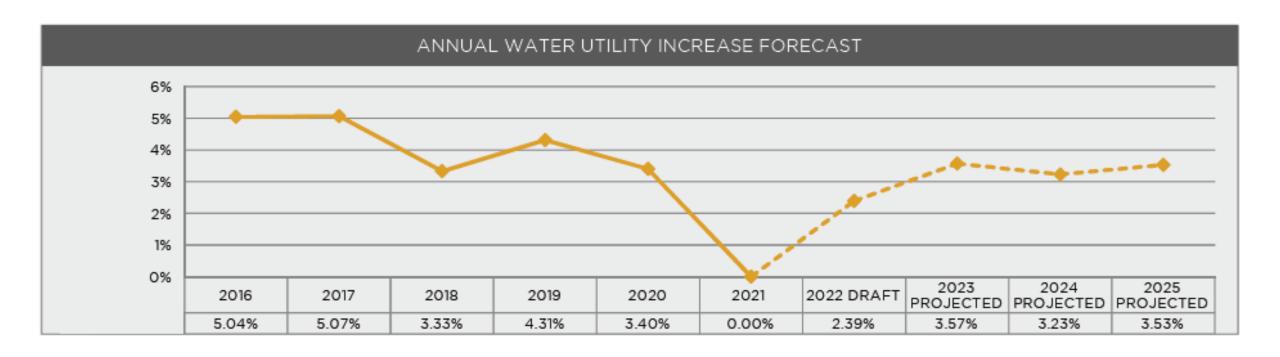


Water Utility Budget





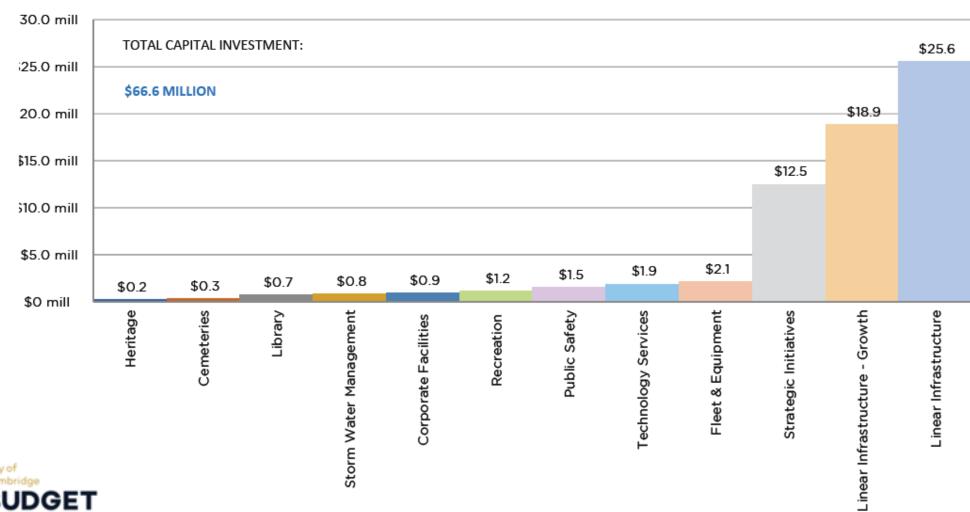
Water Utility Budget





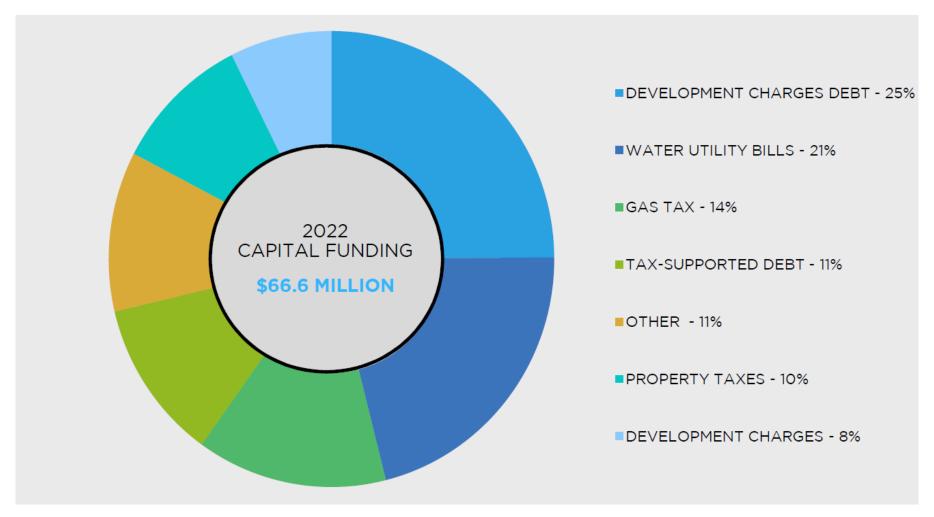
Capital Budget

2022 CAPITAL INVESTMENT BREAKDOWN BY CATEGORY





Capital Budget





Capital Budget





Next Steps

